On a single night in January 2022 in Minnesota...

7917 people experienced homelessness.

## Where?

Unsheltered **22%** 



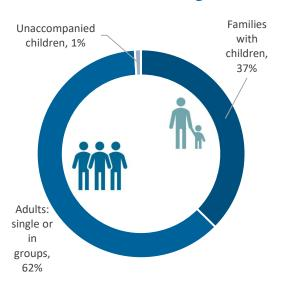
Sheltered **78%** 




Emergency Shelter 56%

Transitional Housing 22%

# Who are they?

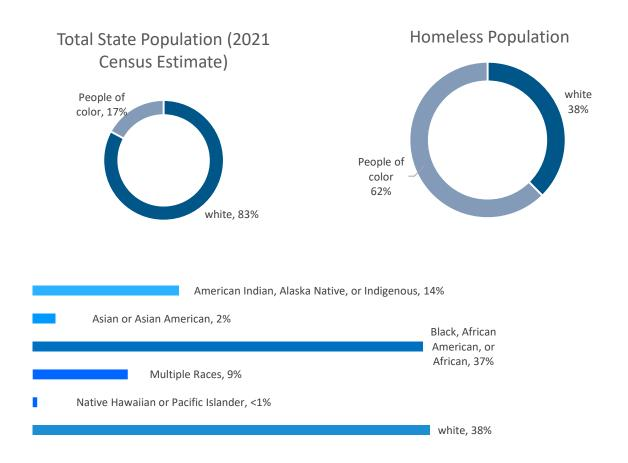


### 290 Veterans





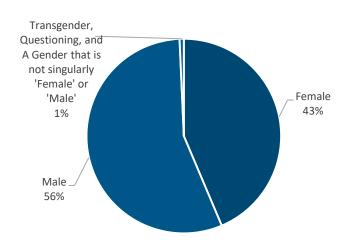
### People of color are disproportionately affected.



### A quarter are children.

# 25% Children 10% Young adults (18-24)

### More than half are male.



NOTE: Missing demographic data has been extrapolated according to Point In Time Count guidelines from the U.S. Department of Housing and Urban Development



Learn more: <a href="https://mismn.org/point-in-time-count-information">https://mismn.org/point-in-time-count-information</a>