On a single night in January 2021 in Minnesota...

6508 people experienced homelessness\*.

\*Unsheltered counts are not included in this data as data collection for PIT 2021 varied by region. Only sheltered counts are included.

## Where?

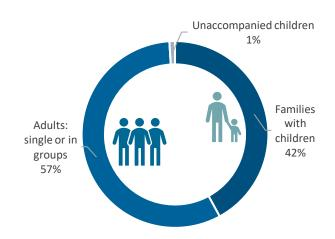
Transitional Housing **29%** 



Emergency Shelter **71%** 



# Who are they?

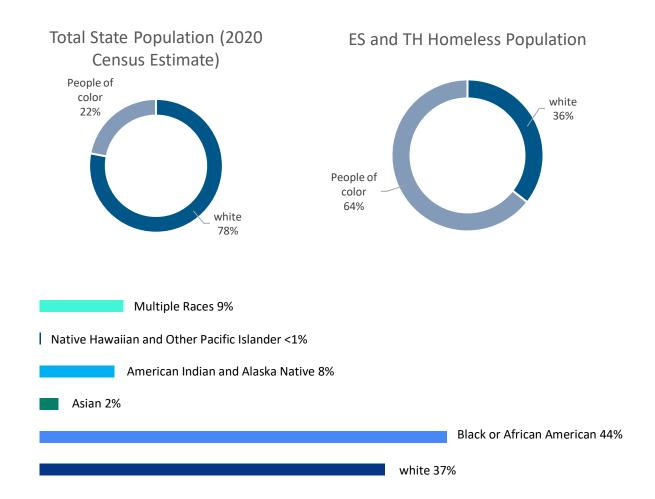


#### 316 Veterans



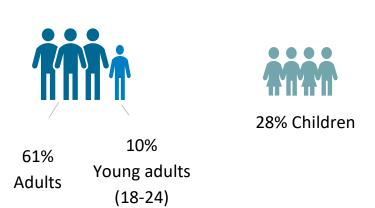


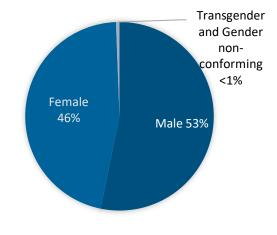
#### People of color are disproportionately affected.



### More than a quarter are **children**.

#### More are than half are male.





NOTE: Missing demographic data has been extrapolated according to Point In Time Count guidelines from the U.S. Department of Housing and Urban Development

